


分岐用

ケーブルトラフ



片分岐

両分岐

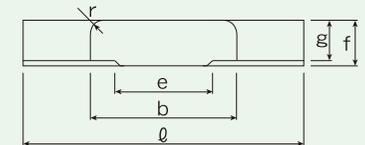
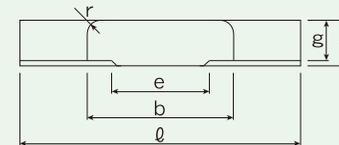
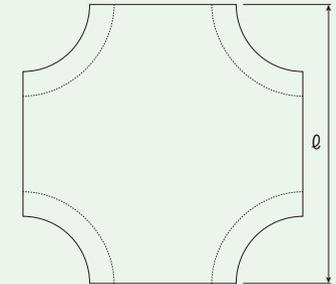
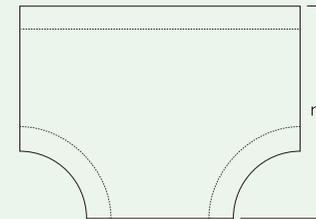


片分岐

両分岐

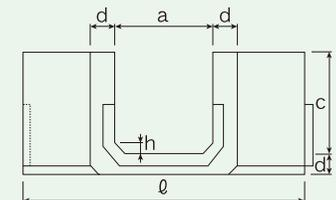
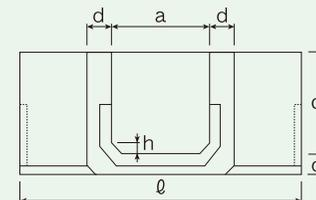
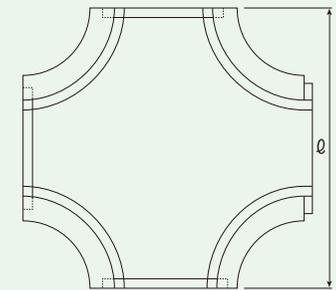
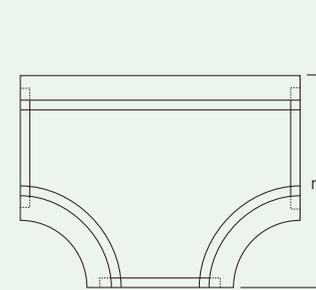
ふた

ふた



本体

本体



■ 寸法表

呼び名	寸法 (mm)										参考重量 (kg)								
	a	b	c	d	e	f	g	h	r	l	n	片分岐			両分岐				
												本体	ふた	組	本体	ふた	組		
分岐用	70	70	120	75	25	65	40	30	15	15	500	310	11.5	8.5	20	14.5	12.5	27	
	120	120	170		115	15	335	13				17	30	15.5	22.5	38			
	150A	150	210	90	30	145	60	50	20	25		355	17.5	19.5	37	21	25	46	
	150B			120								20.5	40	23	48				
	200A	200	270	90	35	190	60	50	20	25		385	21.5	23.5	45	24	29	53	
	200B			28.5								52	31	60					
	250	250	330	170	40	240	60	50	25	25		560	44.5	39.5	31.5	71	41	38	79
	300	300	390		45	290						600	49.5	50	39	89	51.5	45.5	97
400	400	510	215	55	390	60	50	25	25	700	60.5	87	57	144	85	65	150		